M S C H O L A S T I C

CONTINUE

EXPress

Ages 5-6

K2

Mathematics


# Numbers 1 to 20

Teacher-approved activities


**Online resources** 

**Reward stickers** 





### This book belongs to



Copyright © 2005, 2010 by Scholastic Inc.

Copyright © 2012 by Scholastic Education International (Singapore) Private Limited

All rights reserved.

Previously published as Reading & Math Jumbo Workbook K and Summer Express K-1 by Scholastic Inc.

This edition published by Scholastic Education International (Singapore) Private Limited A division of Scholastic Inc.

No part of this publication may be reproduced in whole or in part, or stored in a retrieval system, or transmitted in any form or by any means, electronic, mechanical, photocopying, recording, or otherwise without the written permission of the publisher. For information regarding permission, write to:

Scholastic Education International (Singapore) Private Limited 81 Ubi Avenue 4 #02-28 UB.ONE Singapore 408830 education@scholastic.com.sq

> First edition 2012 Reprinted 2012

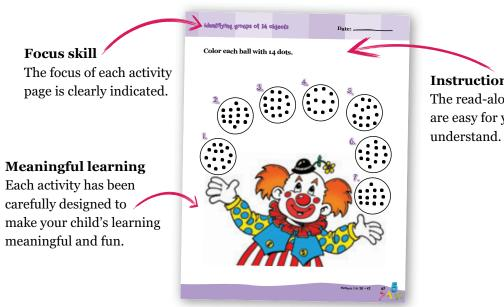
ISBN 978-981-07-1356-0

Scholastic Learning Express: Numbers 1 to 20 (K-2) © Scholastic, Inc.



#### Helping your child build essential skills is easy!


These teacher-approved activities have been specially developed to make learning both accessible and enjoyable. On each page, you'll find:



#### Instructions

The read-aloud instructions are easy for your child to

#### This book also contains:



Instant assessment to ensure your child really masters the skills.



Completion certificate to celebrate your child's leap in learning.



Motivational cut-and-paste stickers to mark the milestones of your child's learning path.

# Contents

<b>Numbers 1 to 20</b> 5
matching numbers 1 to 106
matching number words 1 to 107
ordering numbers from 1 to 108
ordering number words from 1 to 109
identifying and writing number 1110-12
identifying and writing number 1213-15
identifying and writing number 1316-18
identifying and writing number 1419-21
identifying and writing number 1522-24
identifying and writing number 1625-27
identifying and writing number 1728-30
identifying and writing number 1831-33
identifying and writing number 1934-36
identifying and writing number 2037-39
identifying numbers 1 to 2040
identifying number words 1 to 2041
identifying groups of 11 objects42
identifying groups of 12 objects43
identifying groups of 13 objects44
identifying groups of 14 objects45
identifying groups of 15 objects46
identifying groups of 16 objects47
identifying groups of 17 objects48
identifying groups of 18 objects49
identifying groups of 19 objects50
identifying groups of 20 objects51
identifying numbers 11 to 2052
identifying numbers and number words
11 to 2053

cut-and-paste stickers	80-82
Certificate	.79
Answer Key	.77-78
Numbers Practice Test	.71-76
identifying most and least	-
counting less than	-
counting more than	
forming equal groups	.64-65
counting groups from 11 to 20	.58-63
ordering number words from 1 to 20	·57
ordering numbers from 1 to 20	.54-56



In this book, your child reviews numbers 1 to 10 and is introduced to numbers 11 to 20. The number concepts will get your child ready for addition and subtraction.

#### What to Do

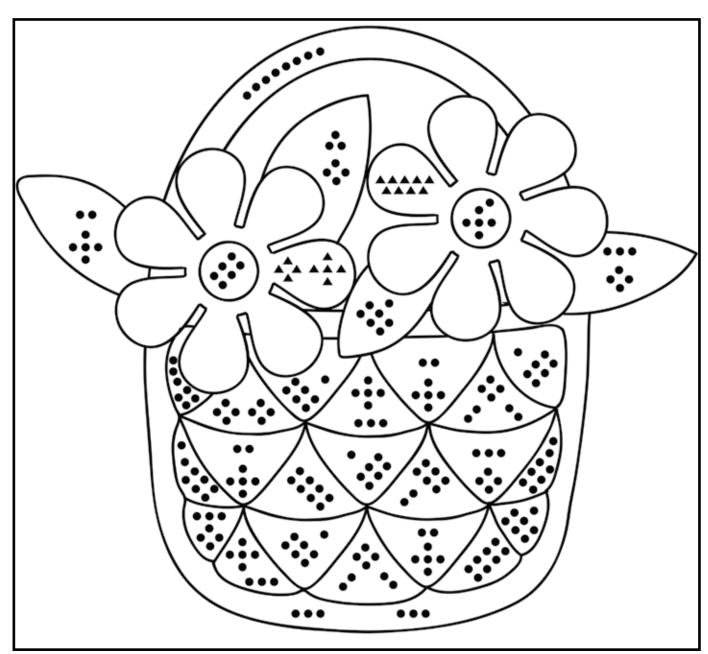
Read the directions on each page with your child. Then have your child complete the activities. Review them together. Praise your child for a job well done!

#### **Keep On Going!**

Go on a nature walk with your child. Have him or her collect items, such as rocks, leaves, flowers, shells, pine cones and other objects you see along the way. At home, have your child group the same objects together and count them. Ask which group has the most and which has the least.

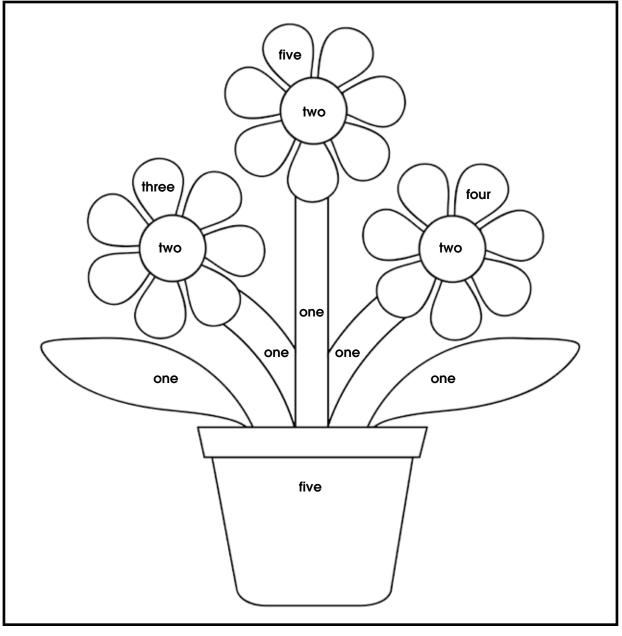
#### Count the • or ▲ in each shape in the picture. Use the matching color to fill in each shape.

6 = yellow 7 = green 8 = brown 9 = red 10 = blue



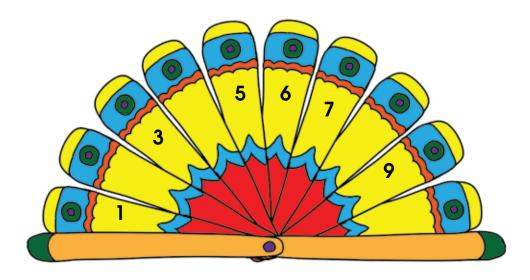
Date:

## Count the dots in the boxes. Then color the matching number word in the picture.

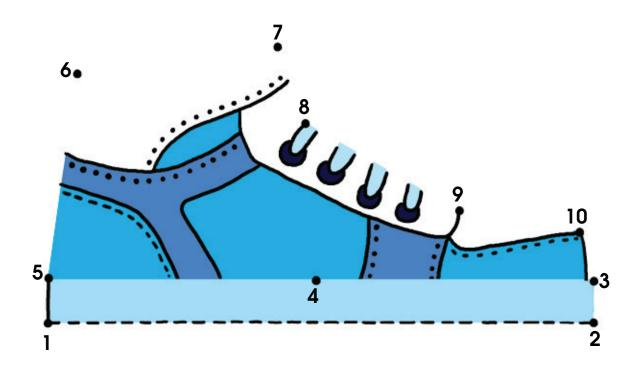


Date: \_\_\_\_\_

#### Write the missing numbers.

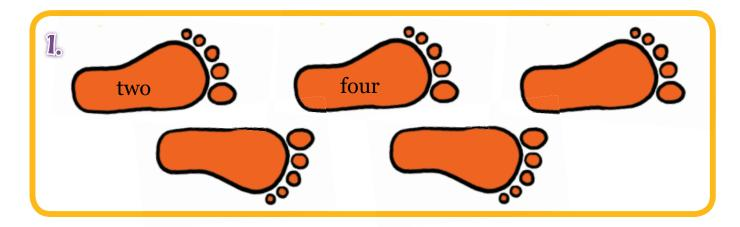


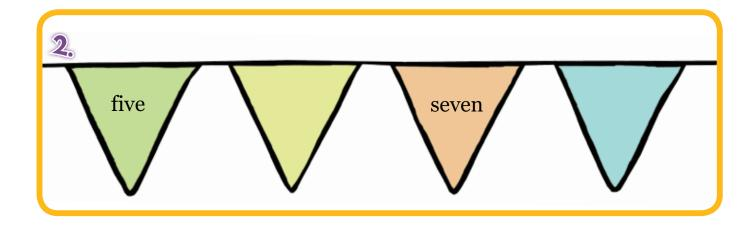
#### Join the dots from 1 to 10.

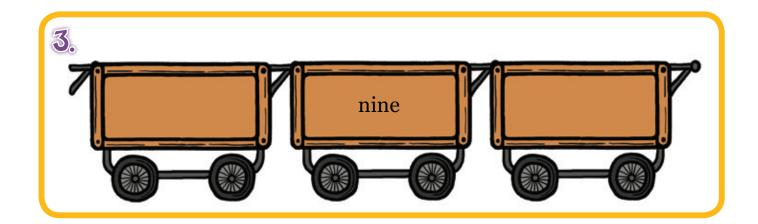


Date:

#### Fill in the missing number words.







#### Date: \_\_\_\_\_

#### **Number Practice**

Trace the number.



Write the number.

Trace the word.




Write the word.

#### **Number Hunt**

Circle every number 11.

9	5	2	4	6	4	Ю	3		11
П	3	15	3	9	8	П	2	П	5
3	20	5	4	3	20	6	5	8	П
	3	7	П	8	Ю	14	9	3	Ш



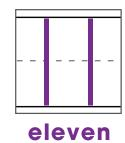
1. Paste 11



in the candy jar.

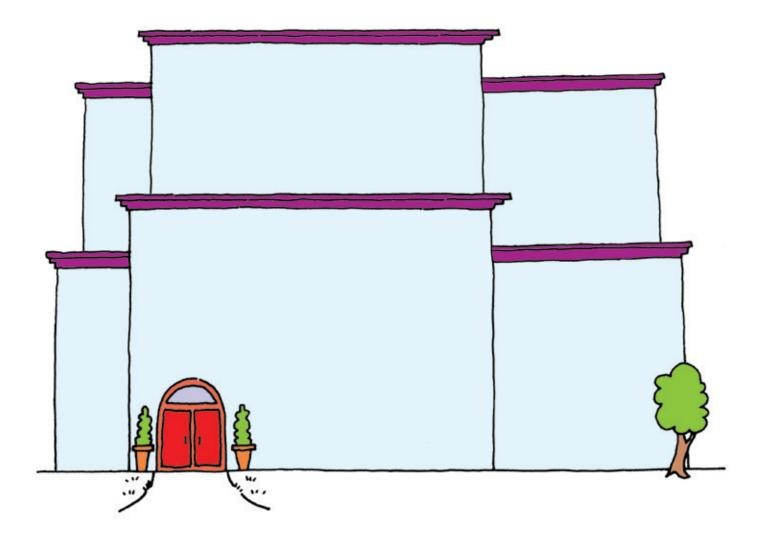


Date: \_\_\_\_\_



1. **Draw** 11

on the building.



Trace the number.



Write the number.

Trace the word.



Write the word.

#### **Number Hunt**

Circle every number 12.


8	13	Ю	3	12	9	16	12	4	17
12	15	3	9	8	- 1	2	18	5	7
4	3	12	5	4	3	20	7	5	8
3	6	19	12	8	Ю	4	9	3	12



1. **Paste** 12




on the tree.



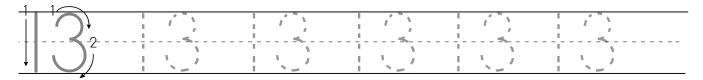




in the garden.

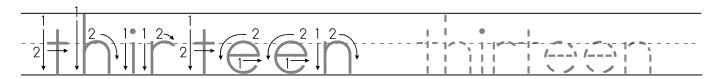


Trace the number.



Write the number.

Trace the word.



Write the word.

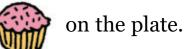
#### **Number Hunt**

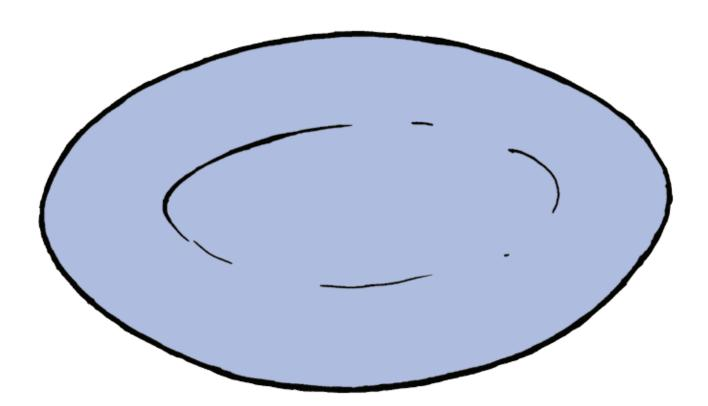
Circle every number 13.

9	14	2	13	16	4	5	13	- 1	8
20	5	7	3	9	8		2	12	3
16	13	20	13	5	20	3	Ю	5	4
I3	19	8	Ю	14	9	3	9	9	13

13 thirteen

1. Paste 13





Date: \_\_\_\_\_





on the wall.

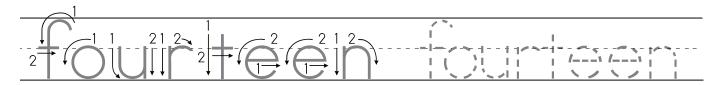


Trace the number.



Write the number.

Trace the word.



Write the word.

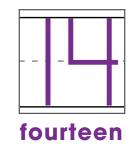
-----

#### **Number Hunt**


Circle every number 14.

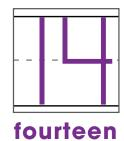
6	14	-	8	13	9	25	2	4	6
14	5	7	14	3	5	3	9	8	14
8	14	4	3	18	5	14	3	20	7
3	12	19	14	3	7	14	8	Ю	14

Date: \_\_\_\_\_




1. Paste 14 on the ice.



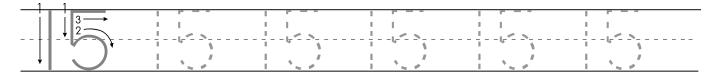




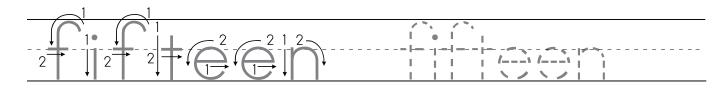
1. **Draw** 14 in the aquarium.



Trace the number.



Write the number.



Write the word.

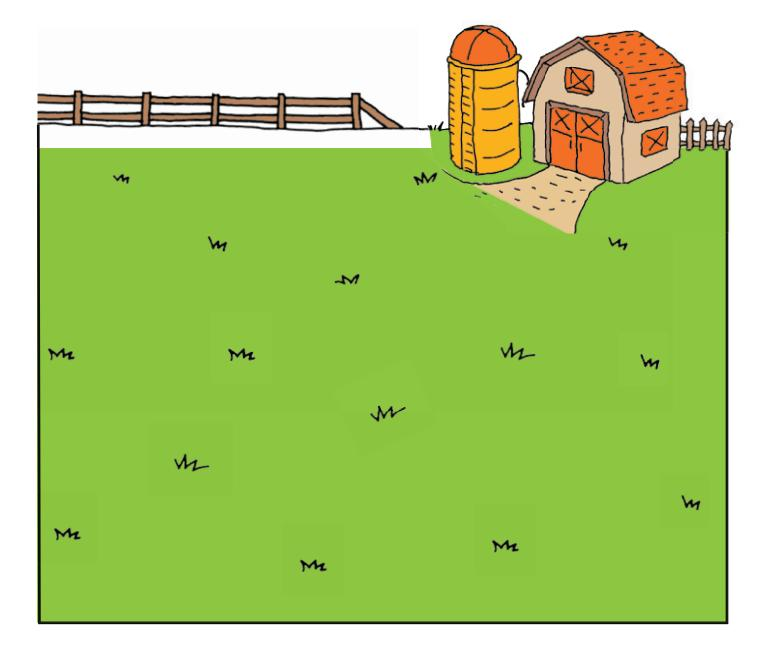
#### **Number Hunt**

Circle every number 15.

8	13	9	15	15	4	16	4	9	3
5	15	9	8	- [	2	20	5	7	15
5	4	3	20	15	5	8	16	12	3
15	3	7	19	8	Ю	15	9	3	15


fifteen


1. Paste 15 in the barnyard.



Date: \_\_\_\_\_









Write the number.

Trace the word.



Write the word.

#### **Number Hunt**


Circle every number 16.

10	16	9	8	13	9	15	2	16	16
14	5	16	12	3	5	3	9	5	16
16	18	5	8	16	2	3	Ю	16	- 1
3	7	9	16	3	7	19	8	20	3



1. **Paste** 16 on the rocks.





16


sixteen



1. **Draw** 16



on the turtle's shell.

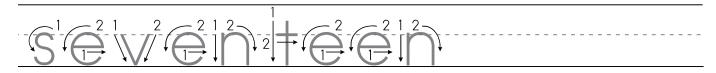


Trace the number.



Write the number.

Write the word.



#### **Number Hunt**

Circle every number 17.


17	3	-	8	13	9	15	2	17	16
1	17	7	12	3	12	3	9	8	-
8	16	4	3	Ю	17	4	3	20	6
3	17	9	14	3	7	17	8	Ю	14

seventeen

1. **Paste** 17




in the water.

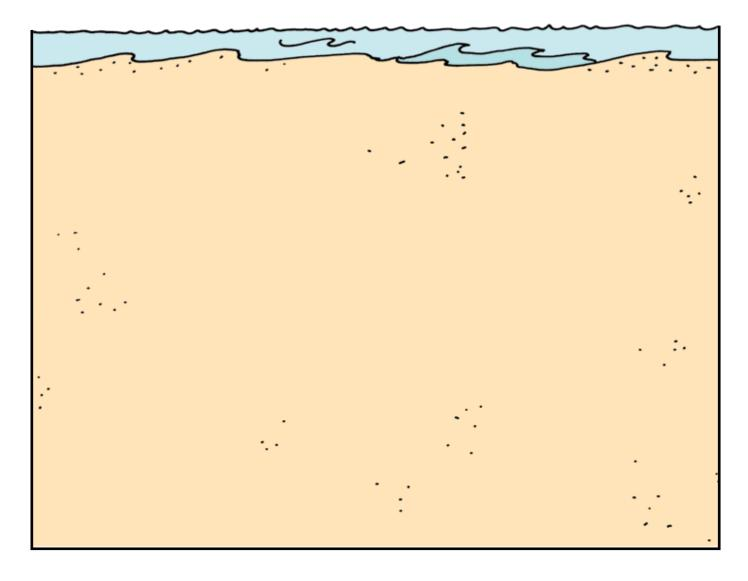


Date: \_



on the beach.



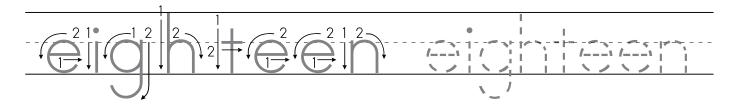


Trace the number.



Write the number.

Trace the word.



Write the word.

\_\_\_\_\_\_

#### **Number Hunt**

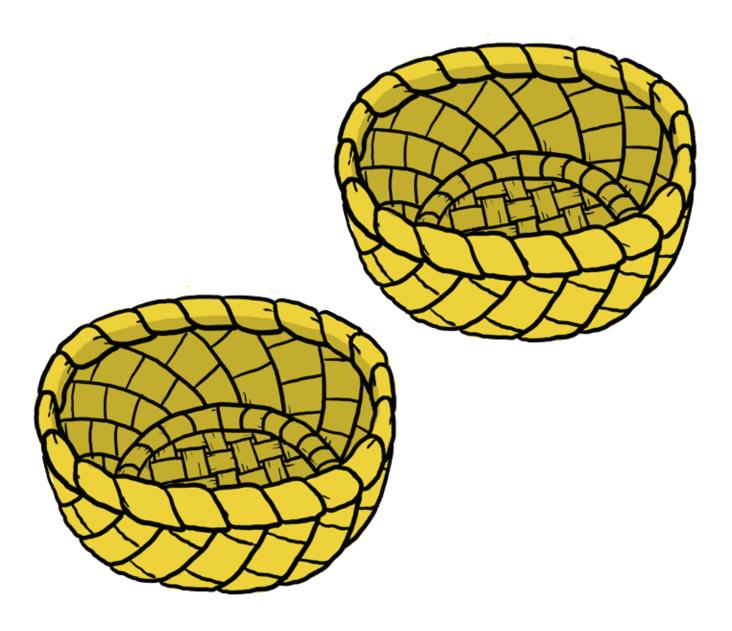
Circle every number 18.

2	16	14	18	Ю	5	4	3	20	18
7	3	- [	8	13	9	15	2	4	16
18	Ю	19	18	3	7	19	8	18	14
21	18	7	12	3	5	3	9	8	18

Date: \_\_\_\_\_

eighteen

1. Paste 18 in the baskets.

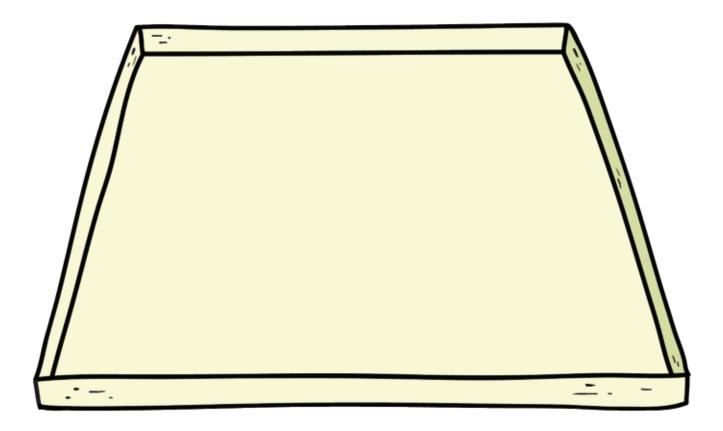


eighteen

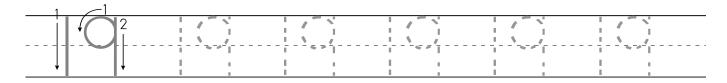
1. **Draw** 18



in the baking tray.

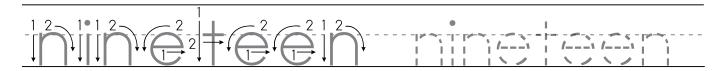


Trace the number.



Write the number.

Trace the word.



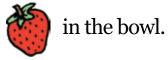
Write the word.

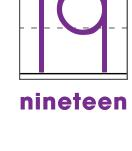
#### **Number Hunt**

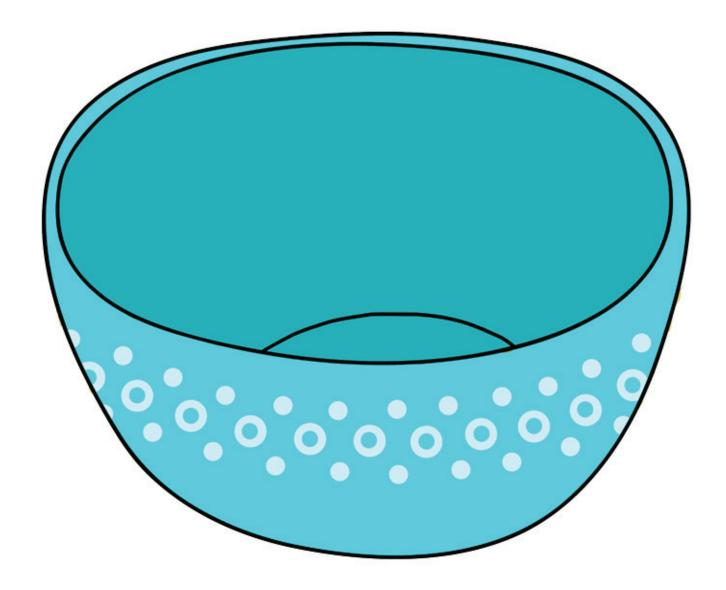
Circle every number 19.

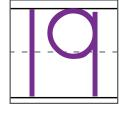
19	5	7	12	3	17	3	19	8	
9	15	2	4	16	4	19	3	- 1	8
8	19		3	Ю	5	4	3	20	6
7	19	20	13	I	19	7	19	8	10

1. **Paste** 19










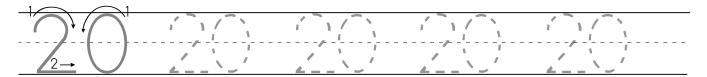


1. **Draw** 19 in the grass.



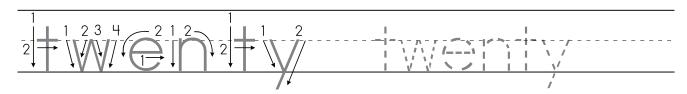
### **Number Practice**

Trace the number.



Write the number.

Trace the word.



Write the word.

### **Number Hunt**


Circle every number 20.

20	Ю	9	1	3	7	19	20	Ю	14
2	5	7	12	20	5	3	9	8	
8	20	4	3	Ю	5	4	20	20	7
Ю	3		20	13	9	20	2	4	6




1. Paste 20 above the pond.



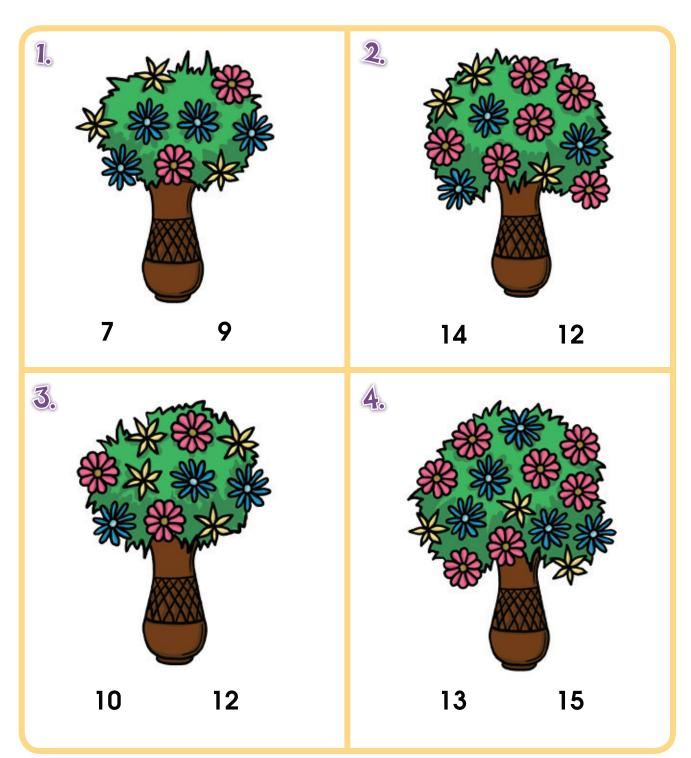


1. **Draw** 20 swimming in the ocean.





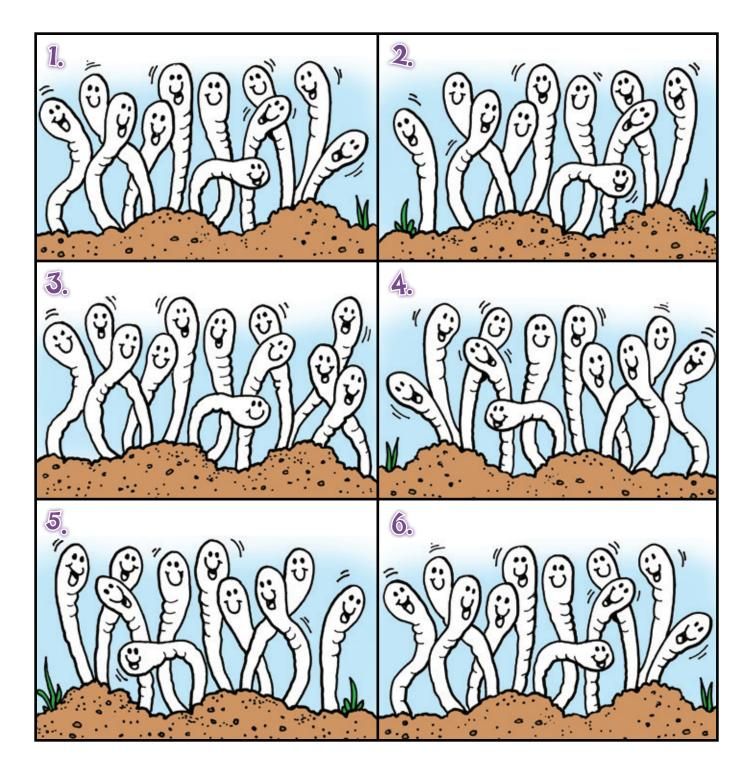
## Count the flowers in each vase. Circle the correct number.



## Count the spots on each ladybug. Circle the correct number word.

2. 1. two one five seven 3. fourteen nineteen sixteen fifteen 5. 6. twenty ten twelve eleven 7. 8. nine eighteen eight thirteen 9. 10. seven seven four three


## Color each set of 11 earthworms.




Date:

## Draw a circle around each shelf with 12 toys.











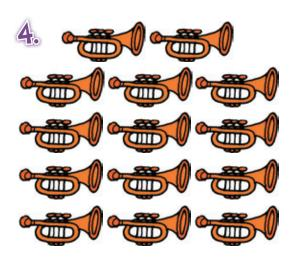



## Draw a circle around each group of 13 objects.














## Color each ball with 14 dots.





## Draw a circle around each group of 15 vegetables.








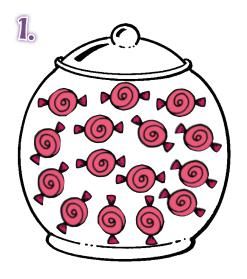






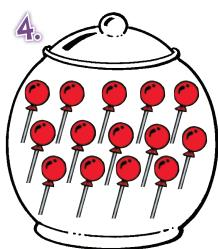
Date:

## Color each jar with 16 candies.

















Draw a circle around each group of 17 sea animals.

A REAL MARKET










### Circle 18 stars in each box.



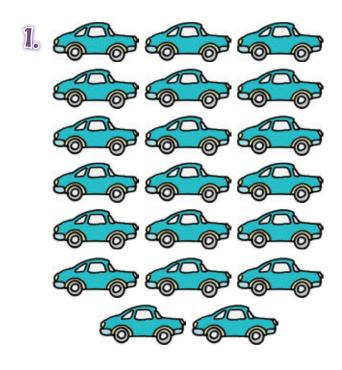
Draw more stars to make 18 stars.

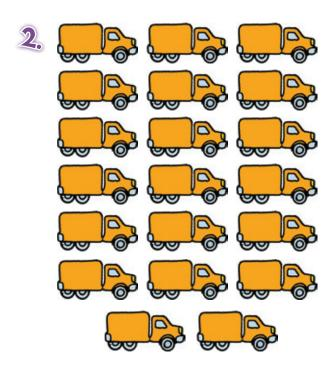


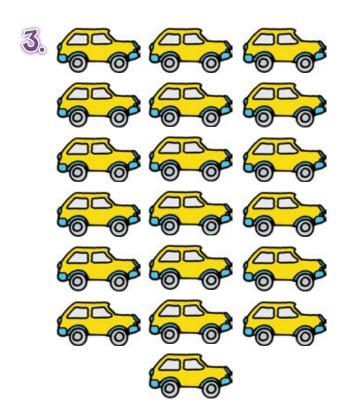
Count the planets. Write the number.

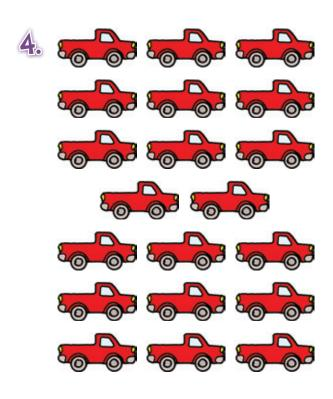


## Draw a circle around each group of 19 vehicles.



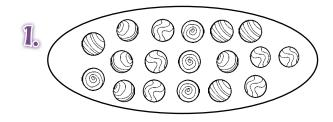




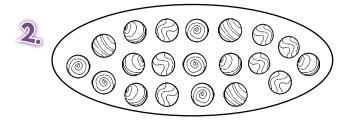


Date:

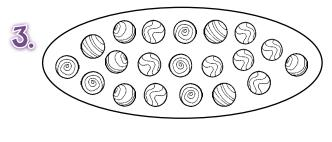
# Count the marbles. Circle the number that tells how many. Color each group with 20 marbles.



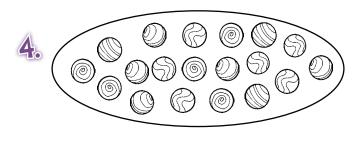
18 19 20



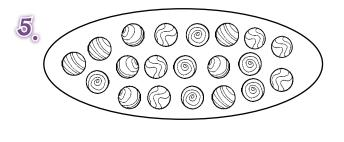
18 19 20



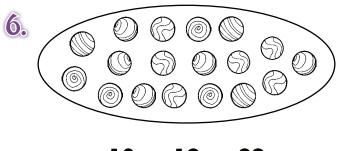
18 19 20



18 19 20



18 19 20



18 19 20

### Color.

20 = pink




Date: \_\_\_

## Color.

eleven = yellow twelve = black fourteen = peach seventeen = purple eighteen = brown twenty = red

fifteen = orange

thirteen = blue sixteen = green nineteen = pink

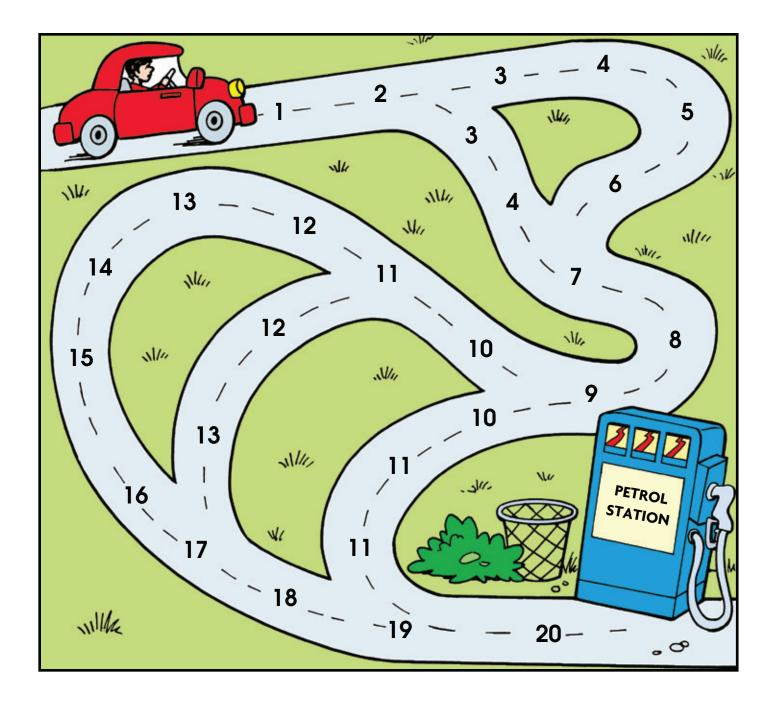


## Join the dots from 1 to 20.

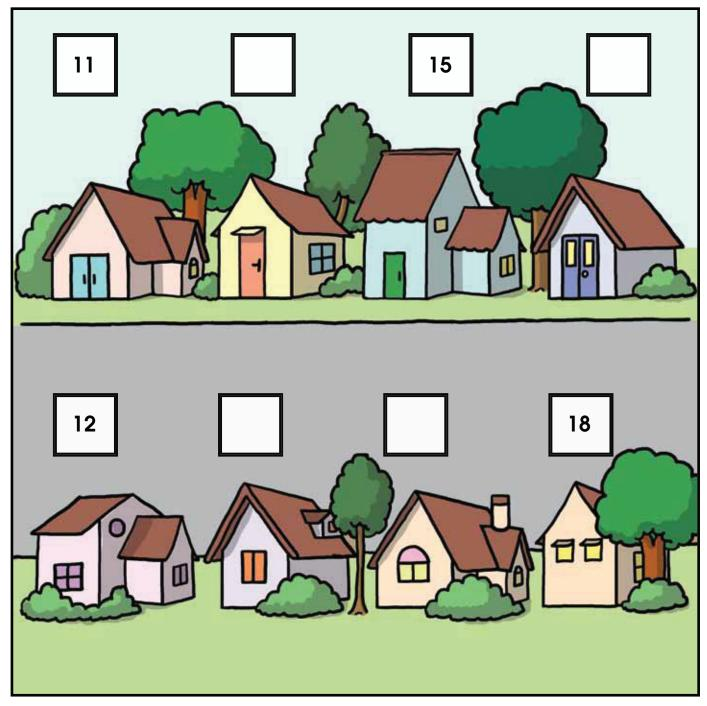


Date:

Find the petrol station by joining the numbers in the correct order from 1 to 20.



## Fill in the missing numbers of the houses.






What pattern do you see in the house numbers?



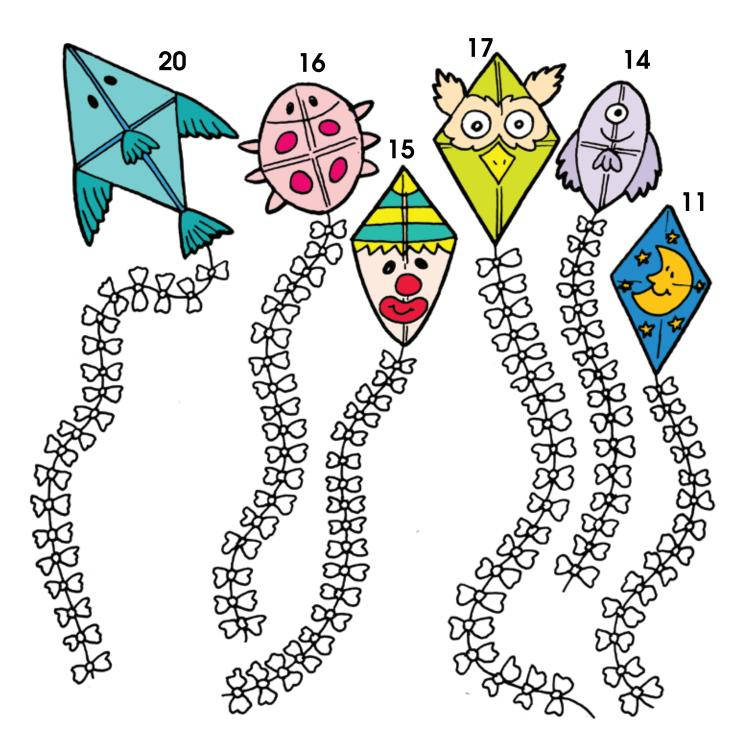
## Write the number words for 1 to 20 on the trail.





Find and color 20 butterflies in the picture.


Color the bows on the tails to match the number above each kite.




Date:

## Count. Write how many.


## Count. Write how many.



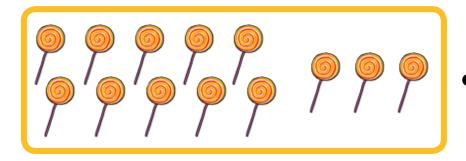
## Count. Color each group of 20 objects.




## Write how many.




### Count. Then match.



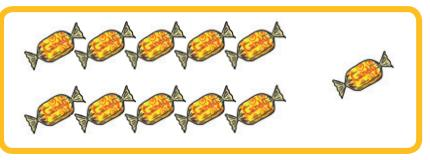
• eighteen



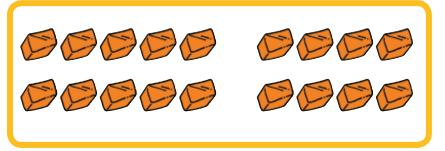
fifteen



• thirteen





eleven



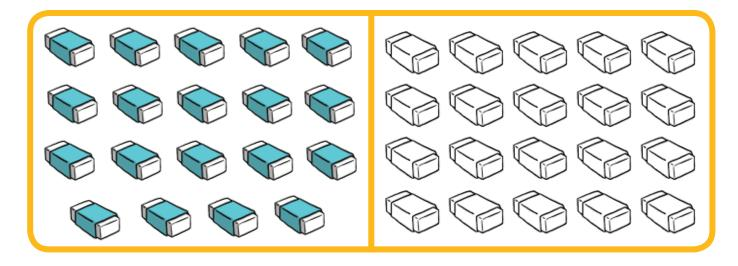
nineteen

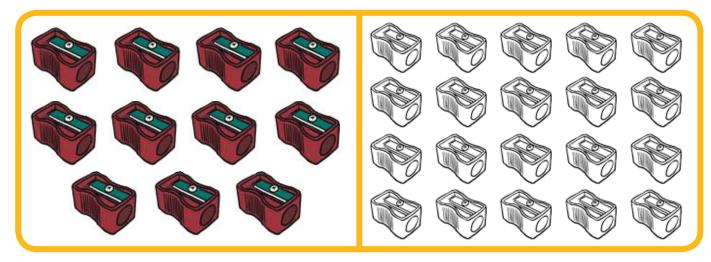
## Draw a line to match equal groups.







## Color the correct number of objects to form equal groups.

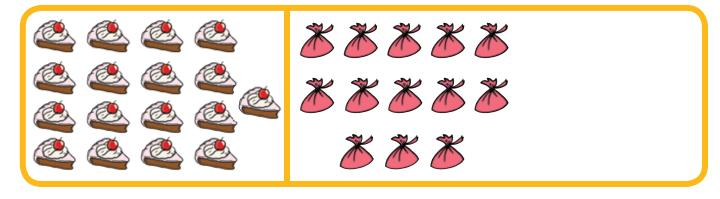








## Add the correct number of food items to form equal groups.










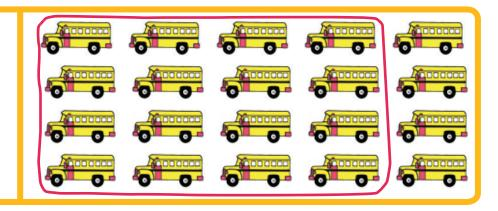
## Color the giraffe with more spots in each picture.




### Circle the correct number of vehicles.

### Example


More than 15



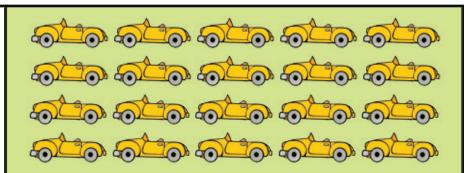
More than 11




More than 19



More than 12



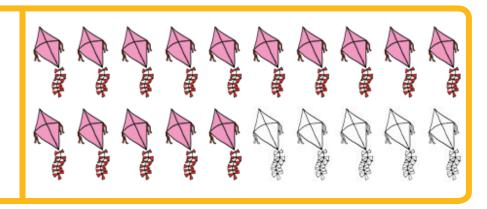
## Circle the one with less in each box.




## Color the correct number of objects.

### Example

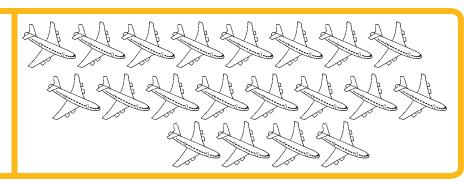
Less than 16



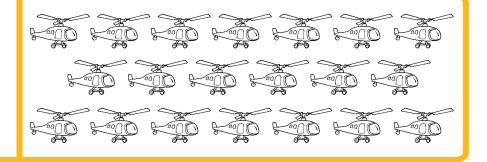
Less than 12



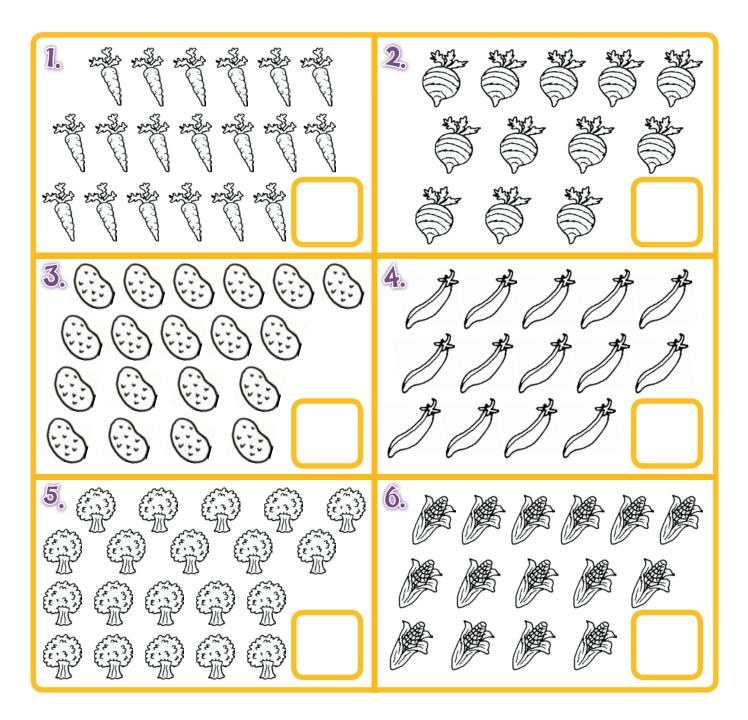
Less than 19



Less than 15



## Count and write the number of each group.




Color the group with the most number of vegetables green. Color the group with the least number of vegetables red.

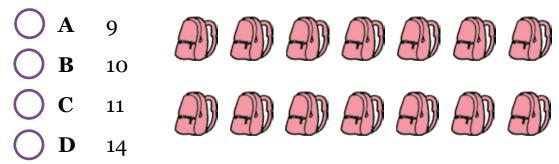


Which number word comes after twelve?								
O A	fifteen	$\bigcirc$ c	thirteen					
<b>B</b>	twenty	O D	eleven					
2. Which number word comes before fourteen?								
O A	nineteen	$\bigcirc$ c	thirteen					
В	eleven	O D	sixteen					
3. Which number word comes after seventeen?								
<b>A</b>	twelve	$\bigcirc$ c	fifteen					
В	eighteen	O D	nineteen					
Which number word comes before nineteen?								
A	eleven	$\bigcirc$ c	fourteen					
$\bigcirc$ B	seventeen	O D	eighteen					






**5**. Count the number of backpacks.




**6.** Count the number of crayons.






**7.** Count the number of strawberries.



- O A 17
- **B** 18

- O C 19
- **D** 20

**&** Count the number of pears.



 $\bigcirc$  A 12


O C 14

**B** 13

 $\bigcirc$  **D** 15



Count the number of trumpets.



- O A 13
- $\bigcirc$  B 12

- $\bigcirc$  C 11
- **D** 10

10. Count the number of violins.



**A** 15

O C 17


**B** 16

 $\bigcirc$  **D** 18




Which group has more than 15?










Which group has less than 18?





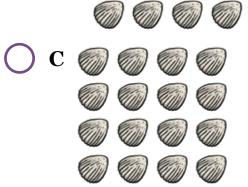






**13.** Which group has **the most** number of seashells?











Which group has **the least** number of penguins?







## Answer Key

#### **Page 6-7**

Review that numbers have been colored and instructions have been followed.

### Page 8

2, 4, 8, 10

Review that the dots are joined in the right order.

### Page 9

- 1. three, five, six
- 2. six, eight
- 3. eight, ten

#### Page 10-39

Review that numbers and words are formed and directions have been followed.

#### Page 40

1. 9

2. 12

3. 10

4. 15

#### Page 41

1. one

2. seven

3. fourteen 4. fifteen

5. ten 9. four

6. twelve 10. seven 7. thirteen 8. nine

#### Page 42

1, 4, 6

#### Page 43

3, 4

#### Page 44

2, 3

#### Page 45

1, 2, 3, 5

### Page 46

1, 5

#### Page 47

2, 3, 6

#### Page 48

2, 4

#### Page 49

Review that directions have been followed. 18

#### Page 50

3

#### Page 51

1. 18

2. 20

3. 20

4.19

5. 20

6.18

Color: 2, 3, 5

#### Page 52-55

Review that directions have been followed.

#### Page 56

Top: 13, 17

Bottom: 14, 16

The numbers in the top row are odd and the numbers in the bottom row are even.

#### Page 57

two, three, four, five, six, seven, eight, nine, ten, eleven, twelve, thirteen, fourteen, fifteen, sixteen, seventeen, eighteen, nineteen, twenty

#### Page 58

Review that directions have been followed.

#### Page 59

- 1. 13 2. 20
- 3. 19 4. 13
- 5. 11 6. 15

### Page 60

- 1. 16 2. 17
- 3. 14 4. 12
- 5. 15 6. 18

### Page 61

Color stars and planets.

20 stars, 1 moon, 14 comets, 12 rockets,

20 planets, 8 globes, 1 sun

#### Page 62-67

Review that directions have been followed.

### Page 68

- 1. a
- 2. b
- 3. a
- 4. b

#### Page 69

Review that directions have been followed.

### Page 70

- 1. 19
- 2. 12
- 3. 19
- 4. 14

- 5. 20
- 6. 15

Green: broccoli

Red: beetroots

#### Page 71-76

- 1. C
- 2. C
- 3. B
- 4. D

- 5. D9. D
- 6. C 10. C
- 7. B 11. C
- 8. A 12. B

- 13. A
- 14. D







I,

am a Scholastic Superstar!


Paste a photo or draw a picture of yourself.

I have completed Numbers 1 to 20 K2.







Presented on



For page 17



For page 23



For page 26

